



Avian influenza in poultry, wild and captive birds (AI)

Archive of ADNS reports 2019

Reporting period: 2019-01-01 – 2019-12-31

Data query: 2020-01-16

AGES DSR

Austrian Agency for Health and Food Safety



Parameters

Data source: ADNS reports (unless otherwise specified)

Reporting period: 2019-01-01 – 2019-12-31

Data retrieved on: 2020-01-16 11:30

The dates of the analyses all refer to the confirmation date in the ADNS reports.

Content:

Map of cases 2019

Weekly time series

Distance of cases to Austrian national border

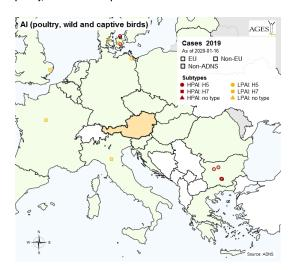
Monthly spread maps

Contact: statistics@ages.at



Coordinates of the reported cases 2019:

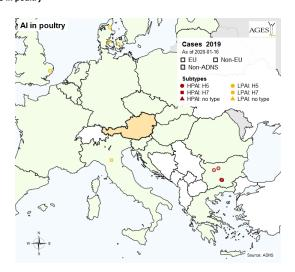
HPAI and LPAI cases in poultry, wild birds and captive birds





Coordinates of the reported cases 2019:

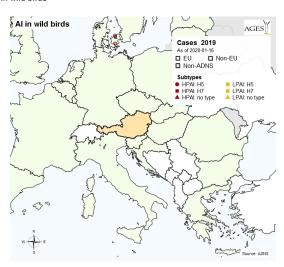
HPAI and LPAI cases in poultry





Coordinates of the reported cases 2019:

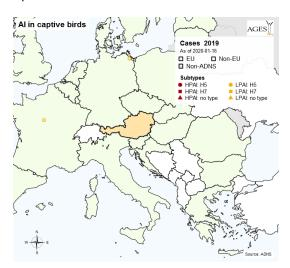
HPAI and LPAI cases in wild birds





Coordinates of the reported cases 2019:

HPAI and LPAI cases in captive birds



Number of cases per month (poultry)



HPAI cases in poultry:

	Jan	Feb	Mar	Apr	May	Jun	Jul	Aug	Sep	Oct	Nov	Dec	Total
BULGARIA	0	0	1	4	0	0	0	0	0	0	0	0	5
POLAND	0	0	0	0	0	0	0	0	0	0	0	3	3
Total	0	0	1	4	0	0	0	0	0	0	0	3	8

Reporting period: 2019-01-01 – 2019-12-31, data query: 2020-01-16
Table only comprises countries reporting to the ADNS system

Number of cases per month (poultry)



LPAI cases in poultry:

	Jan	Feb	Mar	Apr	May	Jun	Jul	Aug	Sep	Oct	Nov	Dec	Total
DENMARK	0	1	1	0	0	1	0	0	0	0	0	0	3
ITALY	0	0	0	0	0	0	1	0	0	0	0	0	1
UNITED KINGDOM	0	0	0	0	0	0	0	0	0	0	0	1	1
Total	0	1	1	0	0	1	1	0	0	0	0	1	5

Reporting period: 2019-01-01 – 2019-12-31, data query: 2020-01-16
Table only comprises countries reporting to the ADNS system

Number of cases per month (wild birds) AGES



HPAI cases in wild birds:

	Jan	Feb	Mar	Apr	May	Jun	Jul	Aug	Sep	Oct	Nov	Dec	Total
DENMARK	2	0	0	0	0	0	0	0	0	0	0	0	2
Total	2	0	0	0	0	0	0	0	0	0	0	0	2

Reporting period: 2019-01-01 - 2019-12-31, data query: 2020-01-16 Table only comprises countries reporting to the ADNS system

Number of cases per month (captive birds)



HPAI cases captive birds:

	Jan	Feb	Mar	Apr	May	Jun	Jul	Aug	Sep	Oct	Nov	Dec	Total
Total	0	0	0	0	0	0	0	0	0	0	0	0	0

Reporting period: 2019-01-01 – 2019-12-31, data query: 2020-01-16
Table only comprises countries reporting to the ADNS system

Number of cases per month (captive birds)



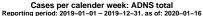
LPAI cases captive birds:

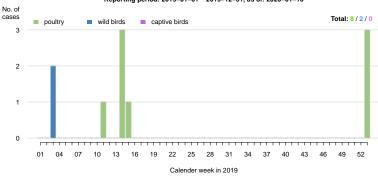
	Jan	Feb	Mar	Apr	May	Jun	Jul	Aug	Sep	Oct	Nov	Dec	Total
FRANCE	0	0	0	0	0	0	0	0	0	1	0	0	1
GERMANY	0	0	0	1	0	0	0	0	0	0	0	0	1
Total	0	0	0	1	0	0	0	0	0	1	0	0	2

Reporting period: 2019-01-01 – 2019-12-31, data query: 2020-01-16
Table only comprises countries reporting to the ADNS system

Total HPAI cases ADNS

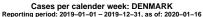


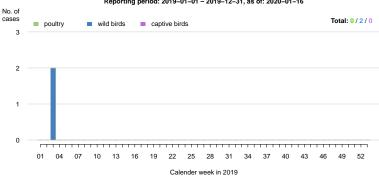




HPAI cases DENMARK

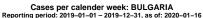


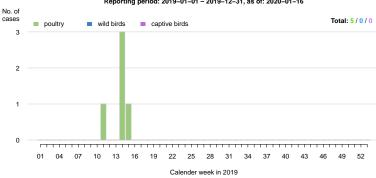




HPAI cases BULGARIA



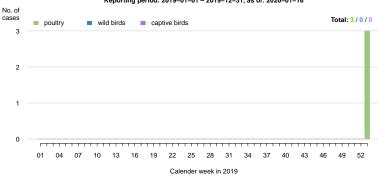




HPAI cases POLAND

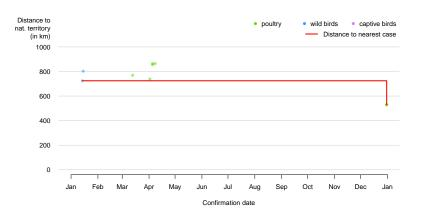


Cases per calender week: POLAND Reporting period: 2019-01-01 - 2019-12-31, as of: 2020-01-16



Distance of HPAI cases to Austrian border





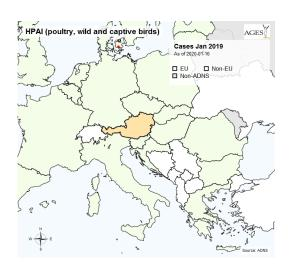
Reporting period: 2019-01-01 - 2019-12-31, data query: 2020-01-16

HPAI cases Jan 2019 (all cat.)



ADNS regions with reported cases after 2019-01-01:

red = regions with cases
during the relevant month,
brown = regions with prior
cases,
hatched = regions with prior
cases as well as with cases in

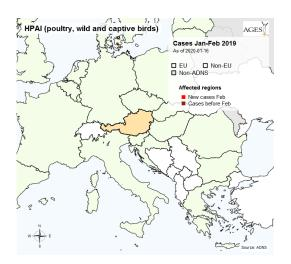


HPAI cases Jan-Feb 2019 (all cat.)



ADNS regions with reported cases after 2019-01-01:

red = regions with cases
during the relevant month,
brown = regions with prior
cases,
hatched = regions with prior
cases as well as with cases in

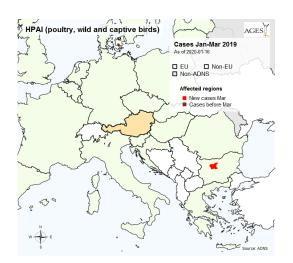


HPAI cases Jan–Mar 2019 (all cat.)



ADNS regions with reported cases after 2019-01-01:

red = regions with cases
during the relevant month,
brown = regions with prior
cases,
hatched = regions with prior
cases as well as with cases in

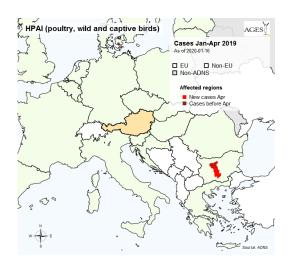


HPAI cases Jan-Apr 2019 (all cat.)



ADNS regions with reported cases after 2019-01-01:

red = regions with cases
during the relevant month,
brown = regions with prior
cases,
hatched = regions with prior
cases as well as with cases in

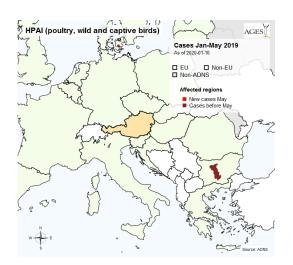


HPAI cases Jan-May 2019 (all cat.)



ADNS regions with reported cases after 2019-01-01:

red = regions with cases
during the relevant month,
brown = regions with prior
cases,
hatched = regions with prior
cases as well as with cases in

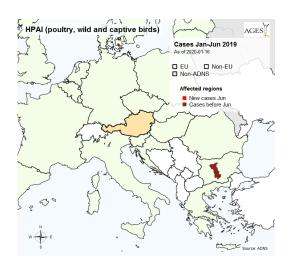


HPAI cases Jan-Jun 2019 (all cat.)



ADNS regions with reported cases after 2019-01-01:

red = regions with cases
during the relevant month,
brown = regions with prior
cases,
hatched = regions with prior
cases as well as with cases in

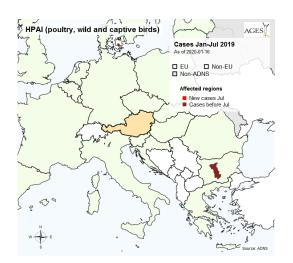


HPAI cases Jan-Jul 2019 (all cat.)



ADNS regions with reported cases after 2019-01-01:

red = regions with cases
during the relevant month,
brown = regions with prior
cases,
hatched = regions with prior
cases as well as with cases in

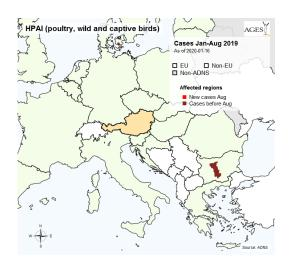


HPAI cases Jan-Aug 2019 (all cat.)



ADNS regions with reported cases after 2019-01-01:

red = regions with cases
during the relevant month,
brown = regions with prior
cases,
hatched = regions with prior
cases as well as with cases in

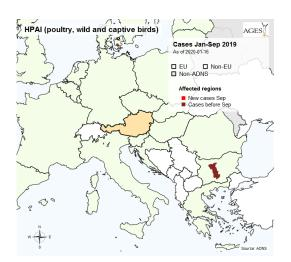


HPAI cases Jan-Sep 2019 (all cat.)



ADNS regions with reported cases after 2019-01-01:

red = regions with cases
during the relevant month,
brown = regions with prior
cases,
hatched = regions with prior
cases as well as with cases in

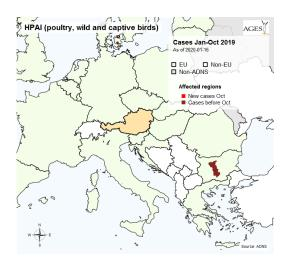


HPAI cases Jan-Oct 2019 (all cat.)



ADNS regions with reported cases after 2019-01-01:

red = regions with cases
during the relevant month,
brown = regions with prior
cases,
hatched = regions with prior
cases as well as with cases in

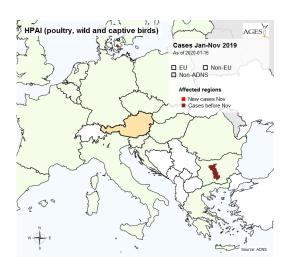


HPAI cases Jan-Nov 2019 (all cat.)



ADNS regions with reported cases after 2019-01-01:

red = regions with cases
during the relevant month,
brown = regions with prior
cases,
hatched = regions with prior
cases as well as with cases in



HPAI cases Jan–Dec 2019 (all cat.)



ADNS regions with reported cases after 2019-01-01:

red = regions with cases
during the relevant month,
brown = regions with prior
cases,
hatched = regions with prior
cases as well as with cases in

