Federal Ministry
 Republic of Austria
 Social Affairs, Health, Care
 and Consumer Protection



African swine fever in domestic pigs and wild boar (ASF)

Annual analysis of ADIS data 2022

Reporting period: 2022-01-01 – 2022-12-31

Data query: 2023-01-23

AGES DSR

Austrian Agency for Health and Food Safety



Parameters

Data source: ADIS reports (unless otherwise specified)

Reporting period: 2022-01-01 - 2022-12-31

Data retrieved on: 2023-01-23 06:48

The dates of the analyses all refer to the confirmation date in the ADIS reports.

Content:

Current status of spread

Monthly/weekly case numbers

Distance of cases to Austrian national border

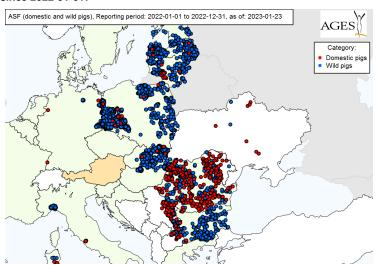
Monthly spread maps

Contact: statistics@ages.at

Cases in 2022



Cases since 2022-01-01:



Cases per month (domestic pigs)



Cases in domestic pigs:

	Jan	Feb	Mar	Apr	May	Jun	Jul	Aug	Sep	Oct	Nov	Dec	Total
BULGARIA	2	0	0	0	0	0	0	0	0	0	0	0	2
GERMANY	0	0	0	0	1	0	2	0	0	0	0	0	3
ITALY	1	0	0	0	1	1	0	0	1	0	0	0	4
LATVIA	0	0	0	0	0	0	3	3	0	0	0	0	6
LITHUANIA	0	0	0	0	0	0	3	11	1	0	1	0	16
MOLDOVA	1	0	0	0	2	2	2	3	1	0	1	3	15
POLAND	0	0	0	0	0	5	8	0	1	0	0	0	14
NORTH MACEDONIA	1	0	0	0	0	0	2	16	5	4	1	1	30
ROMANIA	40	44	30	24	17	12	11	31	25	40	34	19	327
SERBIA	11	4	3	3	20	14	17	9	15	3	1	7	107
SLOVAKIA	1	0	0	0	1	0	3	0	0	0	0	0	5
UKRAINE	0	1	0	0	0	2	1	1	0	0	0	2	7
Total	57	49	33	27	42	36	52	74	49	47	38	32	536

Reporting period: 2022-01-01 – 2022-12-31, data query: 2023-01-23 Table only comprises countries reporting to the ADIS system

Cases per month (wild pigs)



Cases in wild pigs:

	Jan	Feb	Mar	Apr	May	Jun	Jul	Aug	Sep	Oct	Nov	Dec	Total
BULGARIA	95	23	5	4	2	0	2	0	1	54	58	61	305
CZECH REPUBLIC	0	0	0	0	0	0	0	0	0	0	0	1	1
ESTONIA	14	7	1	1	0	0	2	6	1	5	5	11	53
GERMANY	181	213	187	140	104	99	162	64	47	68	230	105	1600
HUNGARY	54	54	108	67	68	49	34	29	12	19	26	48	568
ITALY	31	18	34	25	48	44	21	11	2	5	10	27	276
LATVIA	79	56	53	20	30	46	135	100	95	90	114	95	913
LITHUANIA	24	25	34	13	24	9	20	32	20	18	57	31	307
MOLDOVA	0	2	0	0	0	0	0	1	0	0	0	0	3
POLAND	325	268	228	101	132	105	64	90	86	137	219	358	2113
NORTH MACEDONIA	0	0	2	0	0	1	1	0	0	1	4	1	10
ROMANIA	126	66	40	28	30	11	12	12	18	21	43	42	449
SERBIA	28	39	6	3	2	4	10	1	2	5	15	31	146
SLOVAKIA	81	76	65	52	52	39	51	29	12	11	37	56	561
UKRAINE	1	1	0	0	0	0	0	0	0	0	0	0	2
Total	1039	848	763	454	492	407	514	375	296	434	818	867	7307

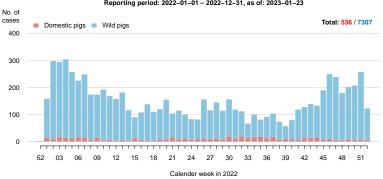
Reporting period: 2022-01-01 – 2022-12-31, data query: 2023-01-23

Table only comprises countries reporting to the ADIS system

Total cases



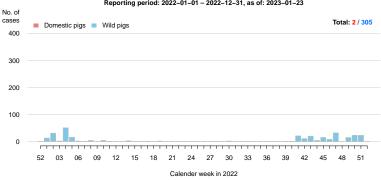
Cases per calender week: ADIS total Reporting period: 2022-01-01 - 2022-12-31, as of: 2023-01-23



Cases BULGARIA



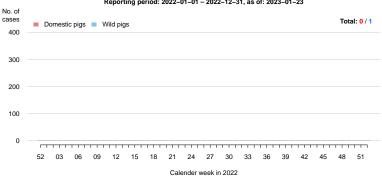
Cases per calender week: BULGARIA Reporting period: 2022-01-01 - 2022-12-31, as of: 2023-01-23



Cases CZECH REPUBLIC



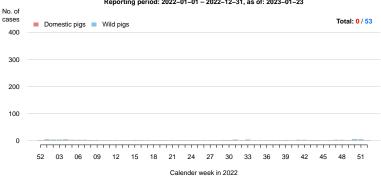
Cases per calender week: CZECH REPUBLIC Reporting period: 2022-01-01 - 2022-12-31, as of: 2023-01-23



Cases ESTONIA



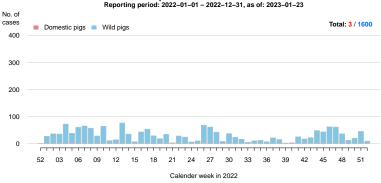
Cases per calender week: ESTONIA Reporting period: 2022-01-01 - 2022-12-31, as of: 2023-01-23



Cases GERMANY



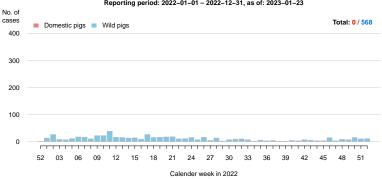
Cases per calender week: GERMANY Reporting period: 2022-01-01 - 2022-12-31, as of: 2023-01-23



Cases HUNGARY



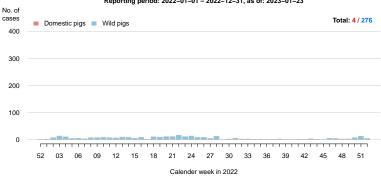
Cases per calender week: HUNGARY Reporting period: 2022-01-01 - 2022-12-31, as of: 2023-01-23



Cases ITALY



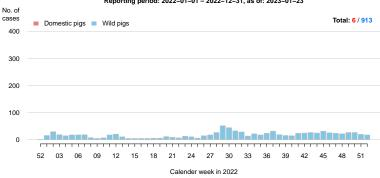
Cases per calender week: ITALY Reporting period: 2022-01-01 - 2022-12-31, as of: 2023-01-23



Cases LATVIA



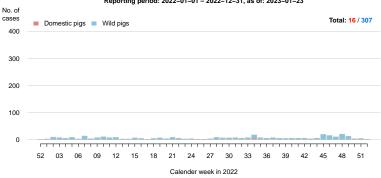




Cases LITHUANIA



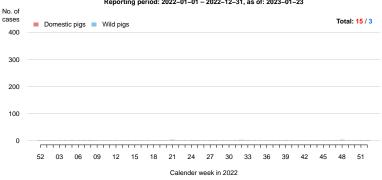
Cases per calender week: LITHUANIA Reporting period: 2022-01-01 - 2022-12-31, as of: 2023-01-23



Cases MOLDOVA



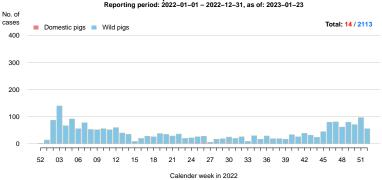
Cases per calender week: MOLDOVA Reporting period: 2022-01-01 - 2022-12-31, as of: 2023-01-23



Cases POLAND



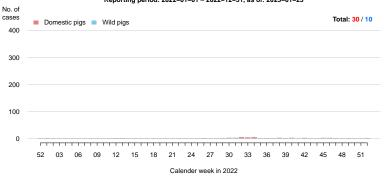
Cases per calender week: POLAND Reporting period: 2022-01-01 - 2022-12-31, as of: 2023-01-23



Cases NORTH MACEDONIA



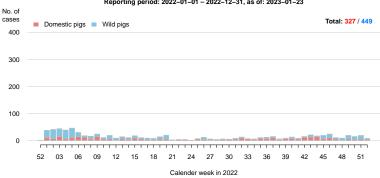
Cases per calender week: REPUBLIC OF NORTH MACEDONIA Reporting period: 2022-01-01 - 2022-12-31, as of: 2023-01-23



Cases ROMANIA



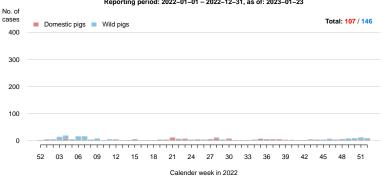
Cases per calender week: ROMANIA Reporting period: 2022-01-01 - 2022-12-31, as of: 2023-01-23



Cases SERBIA



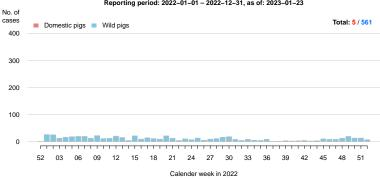
Cases per calender week: SERBIA Reporting period: 2022-01-01 - 2022-12-31, as of: 2023-01-23



Cases SLOVAKIA



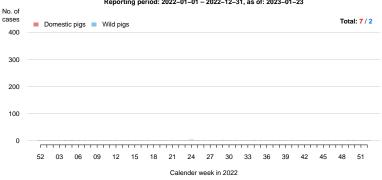
Cases per calender week: SLOVAKIA Reporting period: 2022-01-01 - 2022-12-31, as of: 2023-01-23



Cases UKRAINE

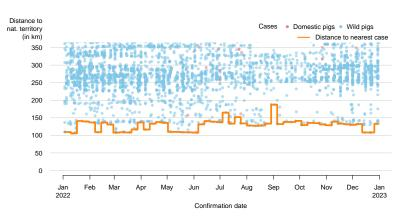


Cases per calender week: UKRAINE Reporting period: 2022-01-01 - 2022-12-31, as of: 2023-01-23



Distance of cases to Austrian border

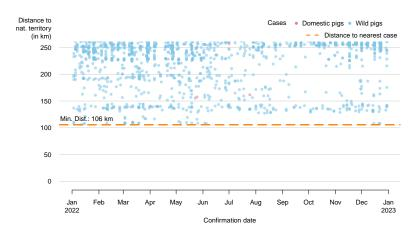




Reporting period: 2022-01-01 - 2022-12-31, data query: 2023-01-23

Distance of cases to Austrian border (detail view)



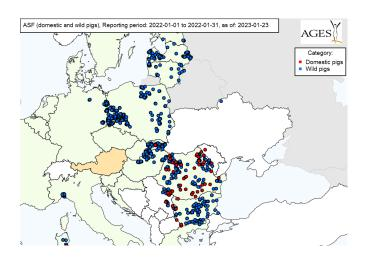


Reporting period: 2022-01-01 - 2022-12-31, data query: 2023-01-23

Cases Jan 2022



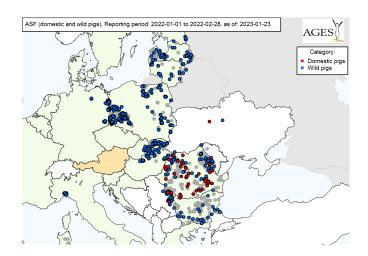
Reported cases after 2022-01-01:



Cases Jan-Feb 2022



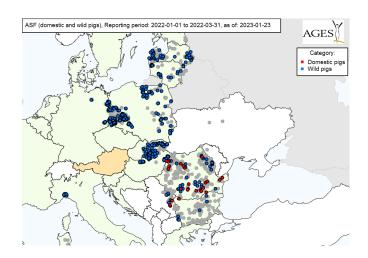
Reported cases after 2022-01-01:



Cases Jan-Mar 2022



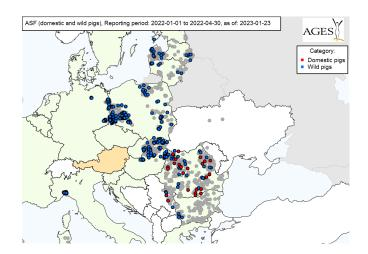
Reported cases after 2022-01-01:



Cases Jan-Apr 2022



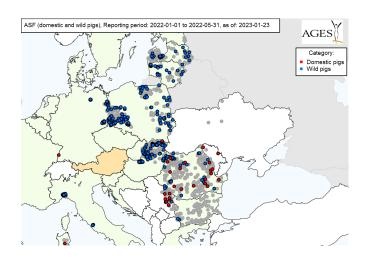
Reported cases after 2022-01-01:



Cases Jan-May 2022



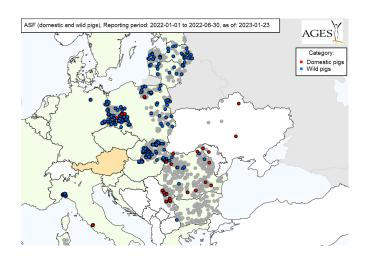
Reported cases after 2022-01-01:



Cases Jan-Jun 2022



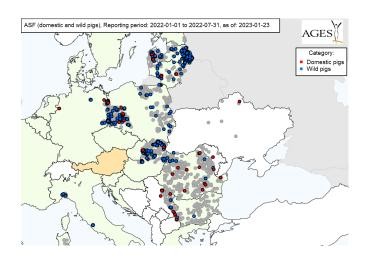
Reported cases after 2022-01-01:



Cases Jan-Jul 2022



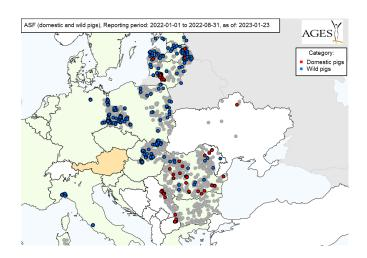
Reported cases after 2022-01-01:



Cases Jan-Aug 2022



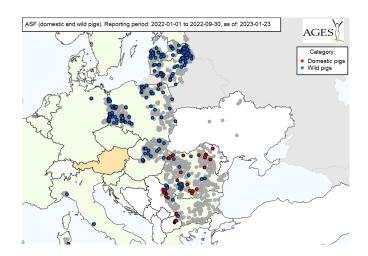
Reported cases after 2022-01-01:



Cases Jan-Sep 2022



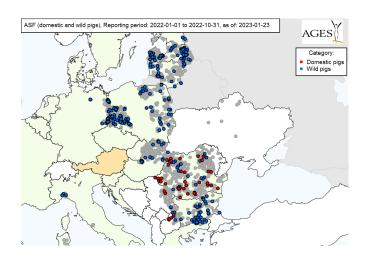
Reported cases after 2022-01-01:



Cases Jan-Oct 2022



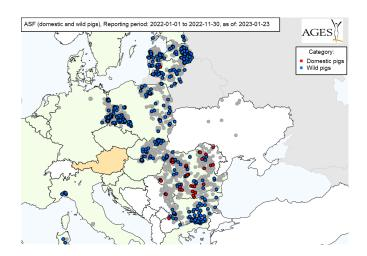
Reported cases after 2022-01-01:



Cases Jan-Nov 2022



Reported cases after 2022-01-01:



Cases Jan-Dec 2022



Reported cases after 2022-01-01:

