



Bluetongue Disease (BT)

Archive of ADNS reports 2018

Reporting period: 2018-01-01 – 2018-12-31

Data query: 2019-01-16

AGES DSR

Austrian Agency for Health and Food Safety



Parameters

Data source: ADNS reports (unless otherwise specified)

Reporting period: 2018-01-01 – 2018-12-31

Data retrieved on: 2019-01-16 14:30

The dates of the analyses all refer to the confirmation date in the ADNS reports.

Content:

Map of cases 2018

Weekly time series

Distance of cases to Austrian national border

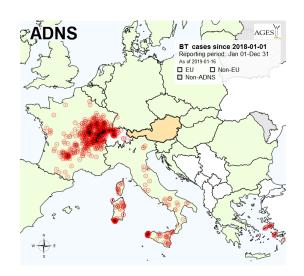
Monthly spread maps

Contact: statistics@ages.at

Reported Cases 2018

AGES

Coordinates of the reported cases 2018:



Number of cases per month

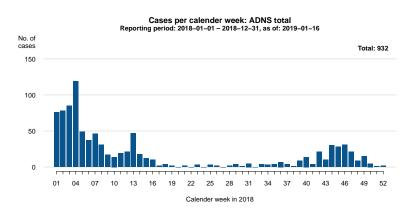


	Jan	Feb	Mar	Apr	May	Jun	Jul	Aug	Sep	Oct	Nov	Dec	Total
CYPRUS	0	0	0	0	0	0	0	0	0	10	17	0	27
FRANCE	370	125	103	38	0	2	2	6	15	5	4	1	671
GERMANY	0	0	0	0	0	0	0	0	0	0	0	1	1
GREECE	2	0	0	0	2	0	0	0	0	3	3	8	18
ITALY	19	13	7	4	6	6	7	8	4	29	11	4	118
PORTUGAL	0	0	0	0	0	0	0	0	0	6	1	0	7
SPAIN	0	0	0	0	0	0	0	0	1	1	8	3	13
SWITZERLAND	0	0	0	0	0	0	0	0	1	23	46	6	76
TURKEY	0	0	0	0	0	0	0	0	0	0	1	0	1
Total	391	138	110	42	8	8	9	14	21	77	91	23	932

Reporting period: 2018-01-01 – 2018-12-31, data query: 2019-01-16
Table only comprises countries reporting to the ADNS system

Total cases ADNS

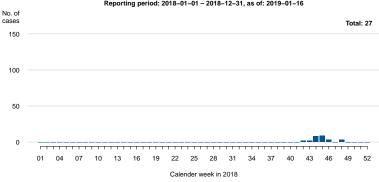




Cases CYPRUS

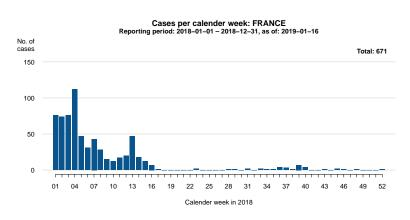


Cases per calender week: CYPRUS Reporting period: 2018-01-01 - 2018-12-31, as of: 2019-01-16



Cases FRANCE

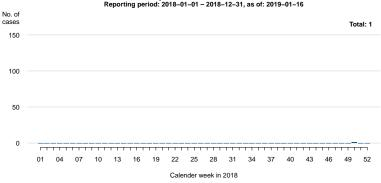




Cases GERMANY

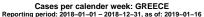


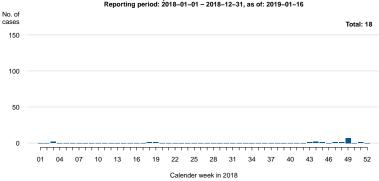
Cases per calender week: GERMANY Reporting period: 2018-01-01 - 2018-12-31, as of: 2019-01-16



Cases GREECE

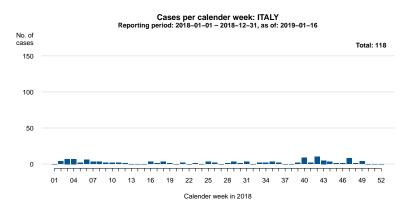






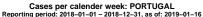
Cases ITALY

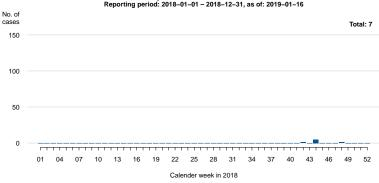




Cases PORTUGAL

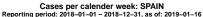


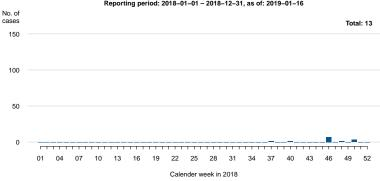




Cases SPAIN

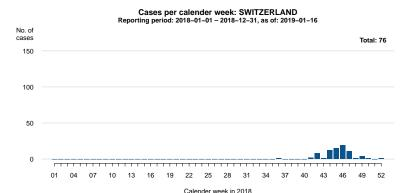






Cases SWITZERLAND

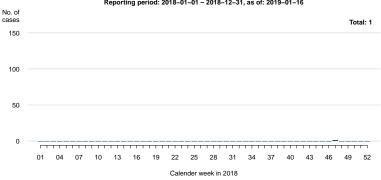




Cases TURKEY

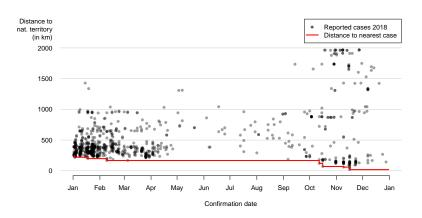


Cases per calender week: TURKEY Reporting period: 2018-01-01 - 2018-12-31, as of: 2019-01-16



Distance of cases to Austrian border

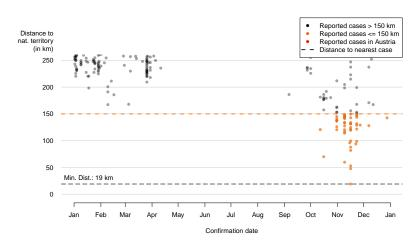




Reporting period: 2018-01-01 - 2018-12-31, data query: 2019-01-16

Distance of foreign cases to Austrian border (detail view)





Reporting period: 2018-01-01 - 2018-12-31, data query: 2019-01-16

Cases Jan 2018



ADNS regions with reported cases after 2018-01-01:

red = regions with cases
during the **relevant month**,
brown = regions with

prior cases,
hatched = regions with
prior cases as well as
with cases in the relevant

month.

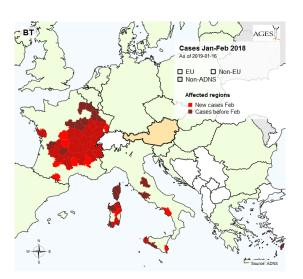
■ EU □ Non-EU ■ Non-ADNS

Cases Jan-Feb 2018



ADNS regions with reported cases after 2018-01-01:

red = regions with cases during the **relevant month**, brown = regions with prior cases, hatched = regions with

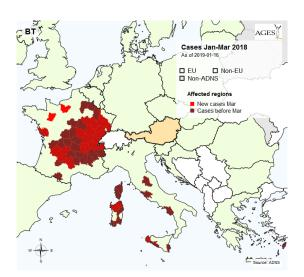


Cases Jan-Mar 2018



ADNS regions with reported cases after 2018-01-01:

red = regions with cases during the **relevant month**, brown = regions with prior cases,

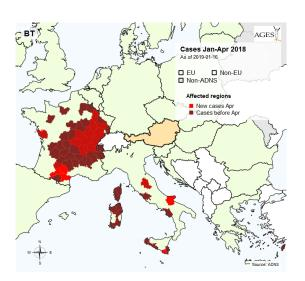


Cases Jan-Apr 2018



ADNS regions with reported cases after 2018-01-01:

red = regions with cases
during the relevant
month,
brown = regions with
prior cases,
hatched = regions with



Cases Jan-May 2018

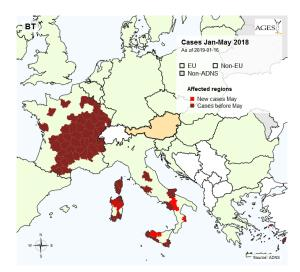


ADNS regions with reported cases after 2018-01-01:

red = regions with cases during the relevant month, brown = regions with prior cases, hatched = regions with prior cases as well as

with cases in the relevant

month.

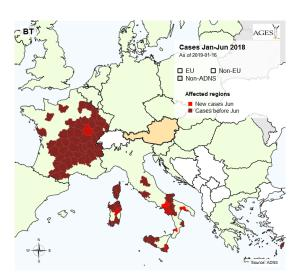


Cases Jan-Jun 2018



ADNS regions with reported cases after 2018-01-01:

red = regions with cases during the relevant month, brown = regions with prior cases, hatched = regions with

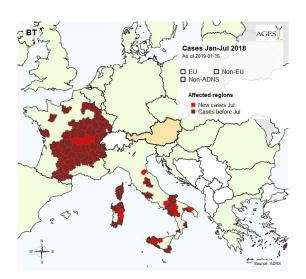


Cases Jan-Jul 2018



ADNS regions with reported cases after 2018-01-01:

red = regions with cases
during the relevant
month,
brown = regions with
prior cases,

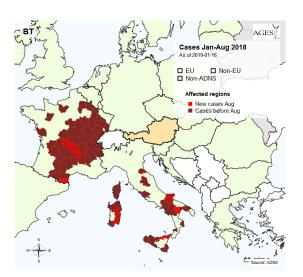


Cases Jan-Aug 2018



ADNS regions with reported cases after 2018-01-01:

red = regions with cases during the relevant month, brown = regions with prior cases,

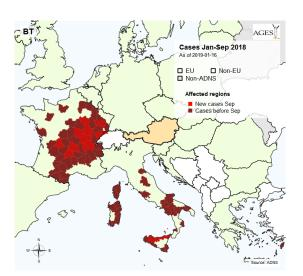


Cases Jan-Sep 2018



ADNS regions with reported cases after 2018-01-01:

red = regions with cases during the relevant month, brown = regions with prior cases,

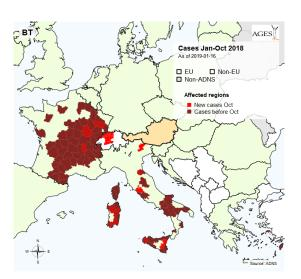


Cases Jan-Oct 2018



ADNS regions with reported cases after 2018-01-01:

red = regions with cases
during the relevant
month,
brown = regions with
prior cases,
hatched = regions with



Cases Jan-Nov 2018

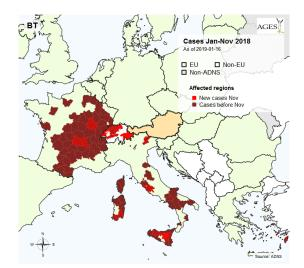


ADNS regions with reported cases after 2018-01-01:

red = regions with cases during the relevant month, brown = regions with prior cases, hatched = regions with

prior cases as well as with cases in the relevant

month.



Cases Jan-Dec 2018



ADNS regions with reported cases after 2018-01-01:

red = regions with cases during the relevant month, brown = regions with prior cases,

