



Lumpy Skin Disease (LSD)

Archive of ADNS reports 2017

Reporting period: 2017-01-01 - 2017-12-31

Data query: 2018-01-08 AGES DSR

Austrian Agency for Health and Food Safety



Parameters

Data source: ADNS reports (unless otherwise specified) **Reporting period:** 2017-01-01 – 2017-12-31 **Data retrieved on:** 2018-01-08 08:28 The dates of the analyses all refer to the confirmation date in the ADNS reports.

Content:

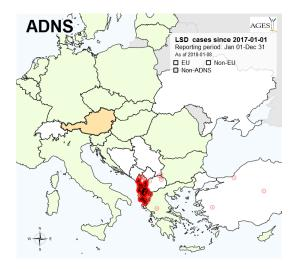
- Map of cases 2017
- Weekly time series
- Distance of cases to Austrian national border
- Monthly spread maps

Contact: statistics@ages.at

Gemeldete Fälle 2017



Coordinates of the reported cases 2017:



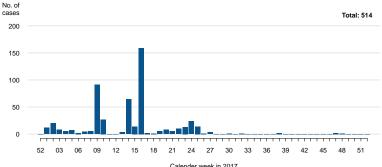
Number of cases per month



	Jan	Feb	Mar	Apr	May	Jun	Jul	Aug	Sep	Oct	Nov	Dec	Total
ALBANIA	45	63	71	237	18	60	0	0	0	0	0	0	494
GREECE	0	0	1	0	0	0	0	1	0	0	0	0	2
MACEDONIA (FYROM)	1	0	0	1	1	0	1	0	0	0	0	0	4
TURKEY	0	0	3	1	2	0	3	0	2	0	2	1	14
Total	46	63	75	239	21	60	4	1	2	0	2	1	514

Reporting period: 2017-01-01 – 2017-12-31, data query: 2018-01-08 Table only comprises countries reporting to the ADNS system

Calender week in 2017



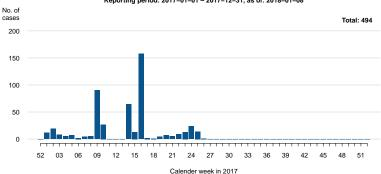
Cases per calender week: ADNS total Reporting period: 2017-01-01 - 2017-12-31, as of: 2018-01-08

Total cases ADNS



Cases ALBANIA

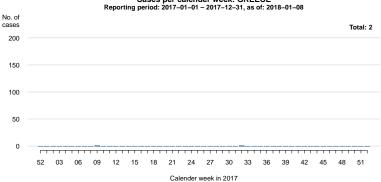




Cases per calender week: ALBANIA Reporting period: 2017-01-01 - 2017-12-31, as of: 2018-01-08

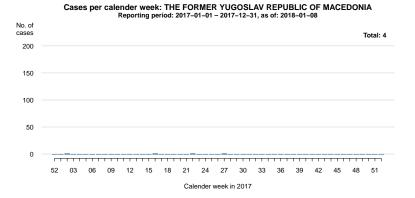
Cases GREECE





Cases per calender week: GREECE Reporting period: 2017-01-01 - 2017-12-31, as of: 2018-01-08

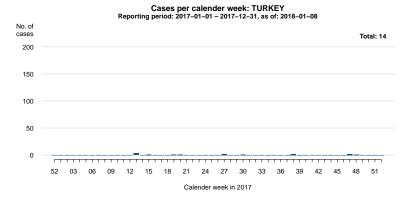
Cases MACEDONIA (FYROM)





Cases TURKEY

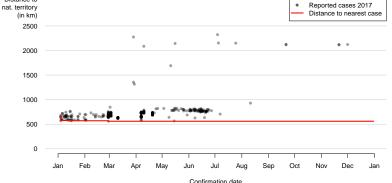








Distance to

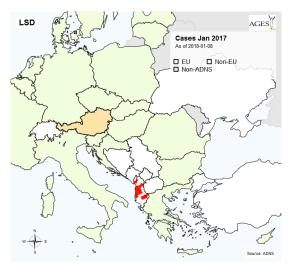


Cases Jan 2017



ADNS regions with reported cases after 2017-01-01:

red = regions with cases during the **relevant month**, brown = regions with prior cases, hatched = regions with prior cases as well as with cases in the relevant month.

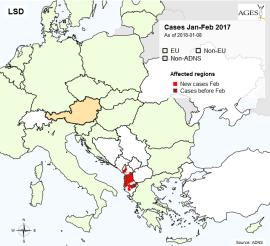


Cases Jan–Feb 2017



ADNS regions with reported cases after 2017-01-01:

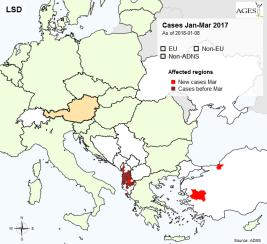
red = regions with cases during the **relevant month**, brown = regions with prior cases, hatched = regions with prior cases as well as with cases in the relevant month.



Cases Jan–Mar 2017

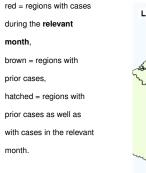


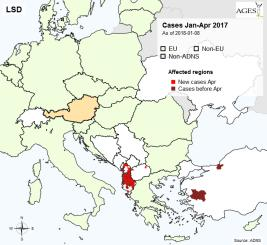




Cases Jan–Apr 2017

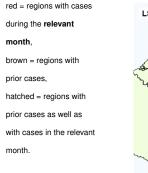


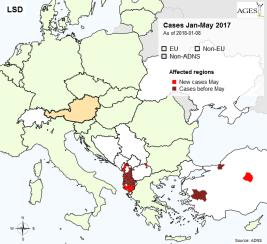




Cases Jan-May 2017



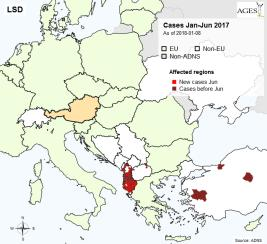




Cases Jan–Jun 2017





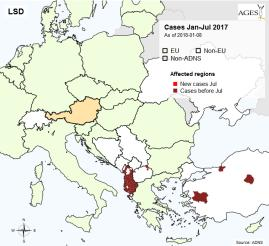


Cases Jan–Jul 2017



ADNS regions with reported cases after 2017-01-01:

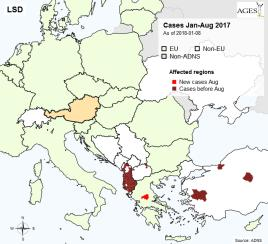
red = regions with cases during the **relevant month**, brown = regions with prior cases, hatched = regions with prior cases as well as with cases in the relevant month.



Cases Jan–Aug 2017



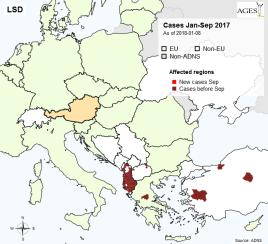




Cases Jan-Sep 2017





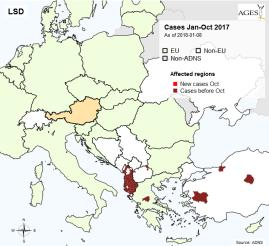


Cases Jan–Oct 2017



ADNS regions with reported cases after 2017-01-01:

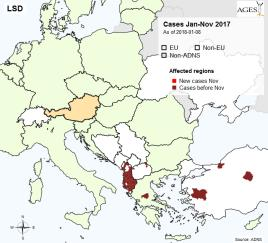
red = regions with cases during the **relevant month**, brown = regions with prior cases, hatched = regions with prior cases as well as with cases in the relevant month.



Cases Jan–Nov 2017







Cases Jan–Dec 2017





